ARA WALL

Ilaria Marelli

Family of floor and wall lamps, with fluorescent, LED and halogen sources depending on the version.

It is composed by two elements in extruded aluminium: depending on versions, structure is painted in white, anthracite and champagne, while the rotating illuminated structure can be glossy anodized or painted matte white.

The LED or halogen uplight source is integrated in the upper part of the structure and it creates a widespread light, while a fluorescent or LED source is integrated in the main structure for a widespread and adjustable light.

The power supply is integrated for both versions while the dimmer is on the cable in the LED + LED version and integrated in the DTW version.



69 LED

LAMPING

Source Total power Emission Switching Tension Color temperature Luminous flux Typ CRI Energy class IP class Materials Notes Net lamp weight

Codes

ARA LWW 32 ARA LWL 32 ARA LXL 32 ARA LDL 32

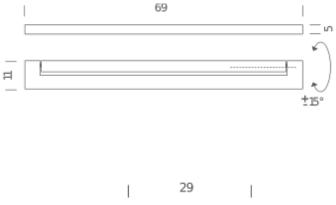
PACKAGE

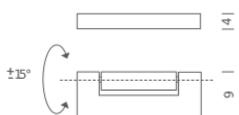
Package 01

Certificazioni

CE ERE IP40

LED board
2x16W
double
dimmable, DALI/push, mono switch
230V
3000K
3600lm (source luminous flux)
85
A+
40
aluminium + PMMA
orientable, anthracite RAL7016, champagne RAL9007
3,5 kg





Structure/Diffuser

white/white white/polished anthracite/polished champagne/polished

Dimension: 80x30x19 cm / Gross weight: 4,5 kg

29 LED

LAMPING

Source Total power Emission Switching Tension Color temperature Luminous flux Typ CRI Energy class IP class Materials Notes

Net lamp weight

Codes

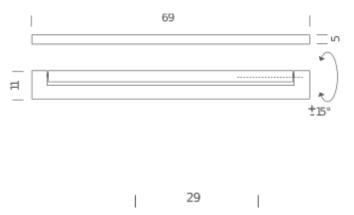
ARA LWW 35 ARA LWL 35 ARA LXL 35 ARA LDL 35

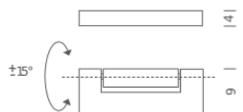
PACKAGE

Package 01



	LED board
	2x8W
	double
	mono switch
	110/230V
	3000K
	1300lm (source luminous flux)
	85
	Α+
	40
i	aluminium + PMMA
	orientable diffuser, anthracite RAL7016, champagne RAL9007
	1 kg





Structure/Diffuser

white/white white/polished anthracite/polished champagne/polished

Dimension: 18x38x12 cm / Gross weight: 1,5 kg